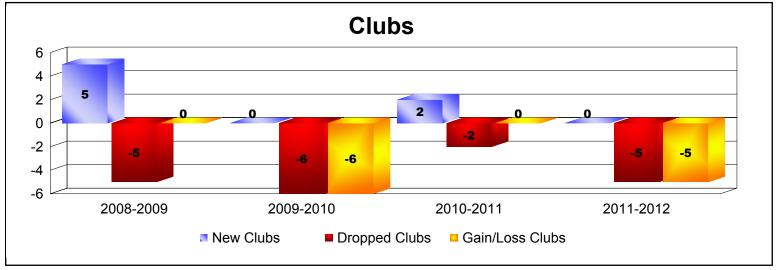
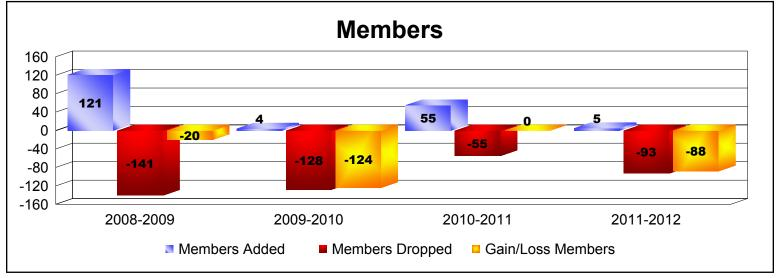

Disbanded Districts

As of June 2012 Cumulative

Year	New Clubs	Dropped Clubs	Gain/ Loss Clubs	New Members	Charter Members	Reinstate Members	Transfer Members	Total Member Added	Total Members Dropped	Gain/ Loss Members
2008-2009	5	-5	0	7	112	2	0	121	-141	-20
2009-2010	0	-6	-6	4	0	0	0	4	-128	-124
2010-2011	2	-2	0	0	50	5	0	55	-55	0
2011-2012	0	-5	-5	3	0	2	0	5	-93	-88
Average	2	-5	-3	4	41	2	0	46	-104	-58









MBR0065 Page 1 of 1 9/12/2013 11:19:50AM